



Food and Agriculture Organization of the United Nations



General Fisheries Commission for the Mediterranean Commission générale des pêches pour la Méditerranée



GOOD PRACTICE GUIDE FOR THE HANDLING OF SEA TURTLES CAUGHT INCIDENTALLY IN MEDITERRANEAN FISHERIES

In collaboration with







Financed by



TECHNICAL SHEET N° 1 - IDENTIFICATION OF MEDITERRANEAN SEA TURTLE SPECIES

Identification key 1

General observation of the sea turtle: scales (present or not present)

Identification key 2

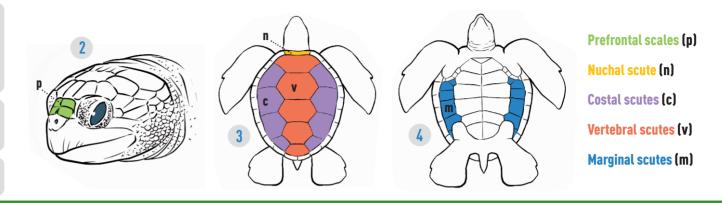
Observation of the head: number of prefrontal scales

Identification key 3

Observation of the carapace: number of scutes on the carapace and location of the nuchal scute

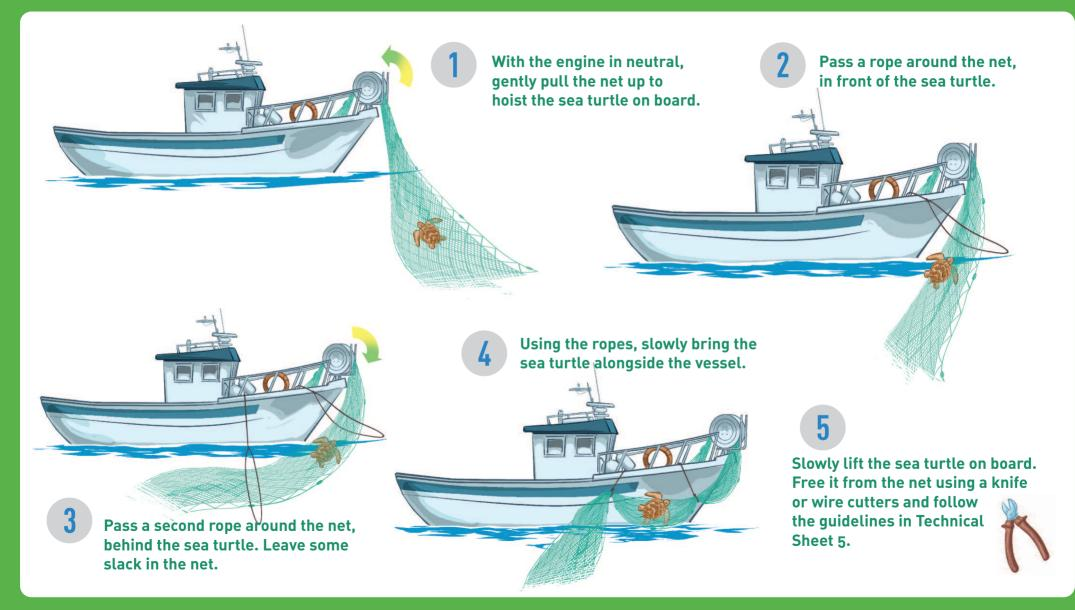
Identification key 4

Observation of the plastron: number of marginal scutes

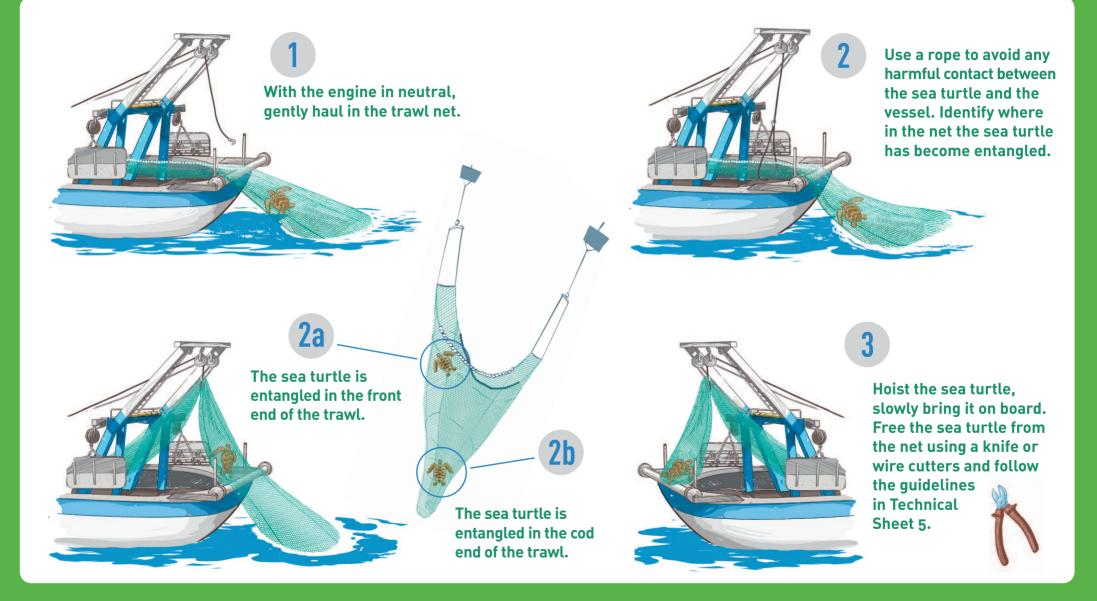


Turtle with cales plates Leatherback sea turtle Beak with 2 cusps Leather-like carapace with 5 longitudinal ridges (Dermochelys coriacea) Carapace comprising 5 pairs of costal scutes with **Plastron comprising** Loggerhead sea turtle Head with 2 pairs of 3 pairs of marginal the 1st pair touching the prefrontal scales Tourtle free of scale plates (Caretta caretta) nuchal scute scutes Carapace comprising 4 Head with a single **Plastron comprising** Green sea turtle pairs of costal scutes with pair of prefrontal 4 pairs of marginal no contact between 1st pair (Chelonia mydas) and the nuchal scute scales scutes

TECHNICAL SHEET N° 2 - RELEASING SEA TURTLES CAUGHT INCIDENTALLY IN SET NET FISHERIES



TECHNICAL SHEET N° 3 - RELEASING SEA TURTLES CAUGHT INCIDENTALLY IN TRAWL FISHERIES



TECHNICAL SHEET N° 4 - RELEASING SEA TURTLES CAUGHT INCIDENTALLY IN LONGLINE FISHERIES

With the engine in neutral, lift the sea turtle on board.



If the sea turtle is small, lift it on board using both hands.



If the sea turtle is large, lift it on board with the help of a net and a rope.

Removing the hook

If the hook is visible and can be removed

Place a piece of wood or pipe in the sea turtle's mouth to avoid being bitten when removing the hook. Use the wire cutters to cut the hook into two and remove both parts.



If hook removal is not possible

Cut the line as close as possible to the mouth of the sea turtle. Do not pull the line.



If the sea turtle is too large to be lifted on board, bring it as close as possible to the vessel without pulling the line to avoid any injury.

Cut the line as close as possible to the sea turtle with a cutting tool (wire cutters or with a blade attached to a long stick for large longliners)



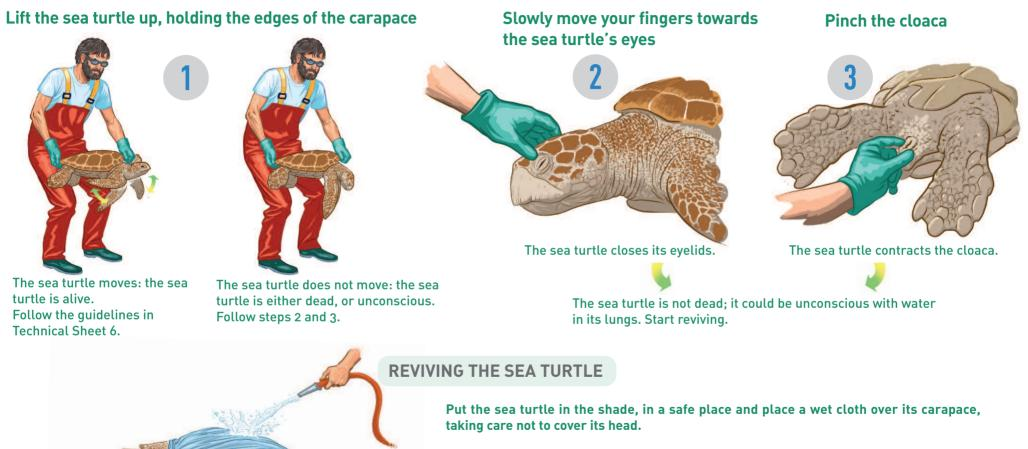
Pull the line



Grab the sea turtle by its flippers

TECHNICAL SHEET N° 5 - ASSESSING THE SEA TURTLE'S CONDITION

TESTING THE REACTIVITY OF THE SEA TURTLE



If possible, raise the rear of the sea turtle about 20 cm (using a box or a tire, for example) to help drain the water from its lungs.

Keep it under observation in order to detect any sign of life. Follow the guidelines in Technical Sheet 6.

Date

CONTACT THE NATIONAL AUTHORITIES

FOR THE CATCH OF ANY SEA TURTLES, RECORD THE FOLLOWING INFORMATION IN THE LOGBOOK:



Contact the relevant national authorities to report each incidental sea turtle catch.

Describe the sea turtle's condition, especially whether it is alive and in good shape, or is injured, or shows no sign of life/is dead.

Organise with the authorities any follow-up care that will be necessary on return to port.







GPS Position Geographical subregion Type of vessel (Fleet segment) Fishing gear Species caught Total number of specimens caught Number of specimens released alive Number of dead specimens

Number of specimens in unknown status



And if possible...

Take photos of the sea turtle(s), head and carapace

The information above is extremely important! Please submit it, as soon as possible, to the relevant national authorities. If in doubt, ask for their help.

GOOD PRACTICE GUIDE FOR THE HANDLING OF SEA TURTLES CAUGHT INCIDENTALLY IN MEDITERRANEAN FISHERIES

This guide was developed within the framework of a project which aimed to mitigate the negative interactions between endangered marine species and fishing activities. This project was implemented by the Secretariat of the Agreement on the Conservation of Cetaceans of the Black Sea, Mediterranean Sea and Contiguous Atlantic Area (ACCOBAMS) and by the Secretariat of the General Fisheries Commission for the Mediterranean (GFCM), in collaboration with the Specially Protected Areas Regional Activity Centre (SPA/RAC). The main objective of the project was to enhance the conservation of endangered marine species (cetaceans, sea turtles and seabirds, etc.) by promoting responsible fishing practices in the Mediterranean.

Technical and scientific contribution (in alphabetical order) Aurora Nastasi, Julia Pierraccini, François Poisson, Jacques Sacchi

Illustrations

Alberto Gennari

Graphic design Stile Libero Communication Monaco

Main bibliographic references

Claro F., Poisson F., Sacchi J. Guides pratiques pour la libération des tortues marines capturées lors des activités de pêches dans la mer Méditerranée.

Claro F., Poisson F., Sacchi J., Germain E. Aquarium La Rochelle. Guides pratiques pour la libération des tortues marines capturées lors des activités de pêches pour la façade Manche-Atlantique.

FAO Fisheries and Aquaculture Department. Guidelines to reduce sea turtle mortality in fishing operations. Rome, FAO. 2009. 128pp.

GFCM, 2017. GFCM Data Collection Reference Framework (DCRF). Version: 2017.1

UNEP/MAP -RAC/SPA, 2001. Sea Turtle Handling Guidebook for Fishermen–Teaching Book. By Gerosa G. & Aureggi M.

The designations employed and the presentation of material in this information product do not imply the expression of any opinion whatsoever on the part of the Food and Agriculture Organization of the United Nations (FAO), or of the Secretariat of the Agreement on the Conservation of Cetaceans of the Black Sea, Mediterranean Sea and contiguous Atlantic area (ACCOBAMS) concerning the legal or development status of any country, territory, city or area or of its authorities, or concerning the delimitation of its frontiers or boundaries. The mention of specific companies or products of manufacturers, whether or not these have been patented, does not imply that these have been endorsed or recommended by FAO, or ACCOBAMS in preference to others of a similar nature that are not mentioned. The views expressed in this information product are those of the author(s) and do not necessarily reflect the views or policies of FAO, or ACCOBAMS.

FAO and ACCOBAMS encourage the use, reproduction and dissemination of material in this information product. Except where otherwise indicated, material may be copied, downloaded and printed for private study, research and teaching purposes, or for use in noncommercial products or services, provided that appropriate acknowledgement of FAO and ACCOBAMS as the source and copyright holder is given and that FAO/ACCOBAMS' endorsement of users' views, products or services is not implied in any way.

© FAO and ACCOBAMS, 2018